1/1/2024

Incident Monitoring Tool

Final Year Project

Mark Doyle C00257481

Contents

Introduction
Tools Used
Why These Tools
Java4
Eclipse
Mitre4
Considerations4
Languages
Research
Statistics5
Affected Sectors
Average Costs
Initial Design
Inputs
RSS Feed
MITRE's API
Processes9
Data Retrieval
MITRE Similarities9
OpenAl
Outputs 11
Severity Score
Sub-Techniques
Challenges 12
Structure:
Back-End
Customisation
Security13
Database
Similarities
Kaspersky's Cyber Map 15
CrowdStrike
Security Implications
Tactics & Techniques & Mitigations 16
RSS Feeds

Legitimacy	. 16
Conclusion	. 16
References	. 17

Introduction

The Cyber Security Incident Monitoring Tool is an application designed to actively monitor a variety of trusted sources of information that's based on reported cyber security incidents. When a report is published, the tool extracts key information from it through the form of a RSS Feed. This information is show to the tool's user as seen below.

	Home About IMT							
Date	Title	Description	Link					
Fri, 19 Apr 2024 10:38:15	Is it safe to message other	WhatsApp will soon suppo	https://www.kaspersky.co					
Fri, 19 Apr 2024 06:04:31	Transatlantic Cable podca	Episode 343 of the Kaspe	https://www.kaspersky.co					
Wed, 17 Apr 2024 11:29:0	How to prevent surveillanc	Data collected by advertisi	https://www.kaspersky.co					
Tue, 16 Apr 2024 16:51:1	EM Eye: data theft from sur	We explain in simple terms	https://www.kaspersky.co					
Fri, 12 Apr 2024 16:12:13	Mitigating the risks of resid	What are residential proxi	https://www.kaspersky.co					
Wed, 10 Apr 2024 15:02:0	Transatlantic Cable podca	Episode 342 of the Kaspe	https://www.kaspersky.co					
Wed, 10 Apr 2024 11:00:0	Kaspersky Next: our new p	Kaspersky rolls out its ne	https://www.kaspersky.co					
Tue, 09 Apr 2024 14:32:2	How to verify the authentic	An in-depth look at ways t	https://www.kaspersky.co					
Fri, 05 Apr 2024 14:11:20	Note-taking apps and to-d	An overview of private and	https://www.kaspersky.co					
Thu, 04 Apr 2024 17:26:1	Transatlantic Cable podca	Episode 341 of the Kaspe	https://www.kaspersky.co					
Thu, 15 Feb 2024 08:38:1	Cyber security - where too	As low-quality content is g	https://www.cshub.com/att					
Fri, 05 Jan 2024 09:02:27	IOTW: Victoria Court recor	Unauthorized access disr	https://www.cshub.com/att					
Fri, 22 Dec 2023 08:42:51	IOTW: Xfinity data breach i	Exposed data includes us	https://www.cshub.com/att					
Mon, 18 Dec 2023 11:31:0	How ransomware extortion	Dr Jason Nurse reflects o	https://www.cshub.com/att					
Fri, 15 Dec 2023 08:27:50	IOTW: Russia-linked cybe	Powerful attack knocked	https://www.cshub.com/att					
Fri, 08 Dec 2023 09:01:16	IOTW: HTC confirms cyber	BlackCat/ALPHV ransom	https://www.cshub.com/att					
Fri, 08 Dec 2023 09:54:14	Russian FSB accused of s	Star Blizzard has targeted	https://www.cshub.com/att					
Thu, 07 Dec 2023 11:15:2	BEC attacks on law firms s	Law firms increasingly tar	https://www.cshub.com/att					
Thu, 07 Dec 2023 14:52:1	Cyber criminals attack bus	Researchers warn of a sh	https://www.cshub.com/att					
Wed, 06 Dec 2023 10:20:	Fancy Bear group exploits	Threat actor leveraging p	https://www.cshub.com/att					
Tue, 05 Dec 2023 10:49:4	Sellafield nuclear site "att	Sellafield reportedly infec	https://www.cshub.com/att					
Mon, 04 Dec 2023 08:54:4	DDoS attack-for-hire servi	Threat actors continue to	https://www.cshub.com/att					
Wed, 31 Aug 2022 12:57:4	Student Loan Breach Exp	2.5 million people were aff	https://threatpost.com/stud					
Tue, 30 Aug 2022 16:00:4	Watering Hole Attacks Pus	Researchers uncover a w	https://threatpost.com/wate					
Mon, 29 Aug 2022 14:56:1	Tentacles of '0ktapus' Thr	Over 130 companies tangl	https://threatpost.com/0kta					
Fri, 26 Aug 2022 16:44:27	Ransomware Attacks are o	Lockbit is by far this summ	https://threatpost.com/rans					
Thu, 25 Aug 2022 18:47:1	Cybercriminals Are Selling	Tens of thousands of cam	https://threatpost.com/cybe					
Wed, 24 Aug 2022 14:17:0	Twitter Whistleblower Co	Twitter is blasted for secur	https://threatpost.com/twitt					
Tue, 23 Aug 2022 13:19:5	Firewall Bug Under Active	CISA is warning that Palo	https://threatpost.com/firew					
Mon, 22 Aug 2022 13:59:0	Fake Reservation Links Pr	Fake travel reservations a	https://threatpost.com/rese					
Fri, 19 Aug 2022 15:25:56	iPhone Users Urged to Up	Separate fixes to macOS a	https://threatpost.com/ipho					
Thu, 18 Aug 2022 14:31:3	Google Patches Chrome's	An insufficient validation i	https://threatpost.com/goo					

Tools Used

The Incident Monitoring Tool is made using a combination of Java, Eclipse's WindowBuilder and MITRE ATT&CK. These tools allow for a collection of RSS Feeds and presents the user with that information along with information from a valid library of cyber security Tactics & Techniques from MITRE. The following tools and considerations were what I considered and chose in the early development stages of the tool.

Why These Tools

Java

As a programming language, java has a wide range of libraries that can be used to suit the flexibility of the tool. Java is mainly used for heavy workload applications by using an objectorientated approach, which is easily integrable with Eclipse's WindowBuilder. These features benefit the tool's overall performance and integration with RSS Feeds and MITRE.

Eclipse

Eclipse's WindowBuilder's interface is the best option for designing the tool. It's easy to use with other programming languages especially java. It's able to handle the workload of the Incident Monitoring Tool.

Mitre

Because MITRE has a vast library of information and is a major stepping stool in cyber security. Having this integration between the tool and MITRE is one of the many reasons why this library is a critical part of the tool.

Considerations

Languages

PHP

This coding language is mainly used to develop web-based applications. The tool follows this design idea, but the language isn't able to handle the performance and it doesn't have the ability for managing the data that java can, the language also doesn't have the wide range of languages when compared to a language such as java.

Bash Scripting

This is more commonly used to automate scripts, while the tool actively checks sources of information it wasn't the best choice for the tool. Error handling isn't something that Bash scripting can do which holds some challenges as the tool requires this function in order for it to handle the retrieval of the RSS Feeds.

Research

The research that I had to do to help develop the tools is to understand what the tool has to do and what it has to be a positive impact to cyber security. This starts off by learning the impact that cyber-attacks have on everyday environments and the costs it takes to rectify them.

Once that was done, I started researching how I can pull the information needed for what the user wants to see and what information is beneficial.

Statistics

Affected Sectors

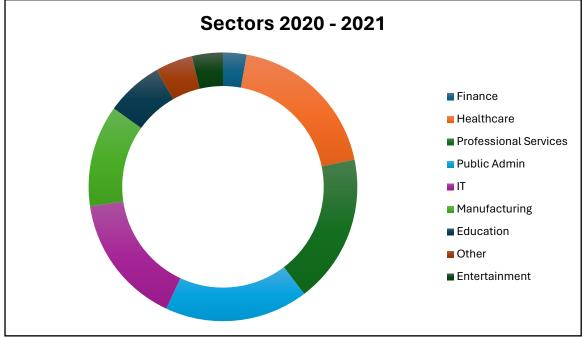
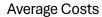


Figure 1 Harriss and Villanueva, 2022.

The statistics shown in Figure 1 are industries and their rate of how often that they were attacked during the period of 2020 – 2021. This timeframe was heavily and publicly reported about and how they were affected by their reported cyber-attack. The below figures are the top 5 industries affected by a "Basic Web-Application "and how often they were attacked.

- 1. Finance: 226
- 2. Healthcare: 173
- 3. Professional Services: 164
- 4. Public Administration: 158
- 5. IT: 144



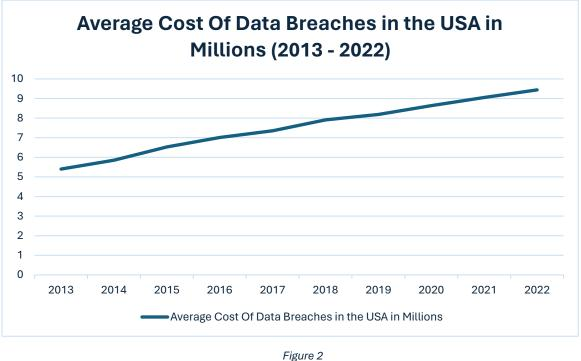
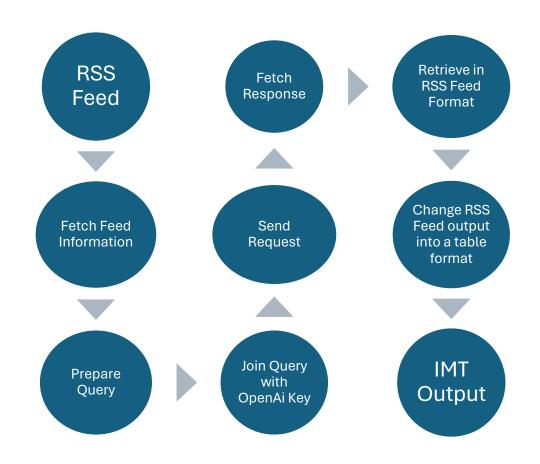


Figure 2 Harriss and Villanueva, 2022

The figures shown in Figure 2 are one dating from 2013 to 2022. These figures are the average costs to recover from data breaches within the USA in millions. The highest amount being in the years 2021 – 2022, this is because of the Covid-19 Pandemic which was a difficult time for not just retail and healthcare workers but for IT Infrastructure too.

Initial Design

The initial design started off as a process of data retrieval and processing that data into something the user can use and learn from



This design incorporates pulling RSS Feed information and presenting it to OpenAI to deliver an effective approach in mitigating the reported attack, the output is that of an RSS Feed making it easier to output via a tabled approach.

Inputs

RSS Feed

The RSS Feeds are a crucial part in the operation of the Incident Monitoring Tool. This is because they provide real-time data on reported cyber threats. These feeds are a constant and continuous source of information for the tool to obtain and use. Below is an example of a typical RSS Feed.

▼ <title></th></tr><tr><th><pre></pre></pre></pre></pre></pre></th></tr><tr><td><pre></title>
<pre><link/>https://www.cshub.com/attacks/articles/cyber-security-where-</pre>
toothbrushes-drones-and-gnomes-collide?utm medium=RSS
▼ <description></description>
<pre><![CDATA[As low-quality content is generated and regurgitated to keep news</pre></th></tr><tr><td>"fresh" more and more cyber security misinformation will sink in]]></pre>
▼ <author></author>
james@bores.com (James Bore)
<pre><guid>https://www.cshub.com/attacks/articles/cyber-security-where-</guid></pre>
toothbrushes-drones-and-gnomes-collide?utm_medium=RSS
<pubdate>Thu, 15 Feb 2024 08:38:17 +0000</pubdate>

Figure 3

MITRE's API

Incorporating MITRE's Tactics & Techniques API enhances the Incident Monitoring Tool's capabilities, this is because the API gives the tool and its user access to a library of cybersecurity knowledge and information on threats and methods of attacks used by cyber criminals. This combination allows the tool to present the user with a detailed report on the incident that includes verified data on cyber threats from a reliable source.

Sub-Technique Criteria

The outputted sub-techniques criteria need to relevant to each reported attack. The tool uses these as a guide and specific to what they're looking for based on MITRE's TTID's¹

¹ Tactics & Techniques ID

Processes

Data Retrieval

The Incident Monitoring Tool needs to actively monitor the mentioned trusted sources which includes MITRE's API and RSS Feeds, the sources provide accurate information to the tool, this information is not only accurate but is up-to-date and recent.

MITRE Similarities

MITRE's framework provides an effective way of mitigating cyber related threats. Although other platforms such as CrowdStrike and Kaspersky's Cyber Map offer the same support which I'll talk about later, but MITRE allows its users to limit what they see and see certain categories that relate to them within their organization.

These filtered / set categories is a consistent and effective way for a user to find relevant information that they can use, Similar to the IMT monitoring tool it allows the user to receive effect information that's related to them.

OpenAl

As sceptical and mis-informative that ChatGPT and its services are told to be, they can be used as a valuable source of information in certain areas. Using OpenAI², the IMT³ tool can retrieve relevant information about a reported attack. Such as effective mitigation techniques along with TTID's relating to them.

Report Link: https://www.cshub.com/attacks/articles/iotw-xfinity-data-breach-impacts-35-million-cu Mitigation Techniques: Data breach, Implementing multi-factor authentication, T1051, High Report Link: https://www.cshub.com/attacks/interviews/how-ransomware-extortion-is-evolving?utm_mec Mitigation Techniques: Ransomware, Regularly backup important data offline, T1489, High Report Link: https://www.cshub.com/attacks/news/iotw-russia-linked-cyber-attack-targets-ukraines-Mitigation Techniques: Denial of Service Attack, Implement Network Firewalls, T1498, High Report Link: https://www.cshub.com/attacks/news/iotw-htc-confirms-cyber-attack-as-blackcat-ransomw Mitigation Techniques: Ransomware, Regularly backup data to protect against ransomware attacks, T Report Link: https://www.cshub.com/attacks/news/russian-fsb-accused-of-spear-phishing-campaign-aga Mitigation Techniques: Phishing, User Training, T1566.001, High Report Link: https://www.cshub.com/attacks/news/bec-attacks-on-law-firms-spike-as-cyber-criminals Mitigation Techniques: BEC Attack, Implement Email Authentication, T1566.002, High Report Link: https://www.cshub.com/attacks/news/cyber-criminals-attack-businesses-in-adobe-themed Mitigation Techniques: Phishing, Employee awareness training, T1566.001, Medium Report Link: https://www.cshub.com/attacks/news/fancy-bear-threat-group-exploits-outlook-and-winra Mitigation Techniques: Phishing, Enable multi-factor authentication for email accounts, T1114, Hig Report Link: https://www.cshub.com/attacks/news/sellafield-nuclear-site-attacked-by-cyber-groups-Mitigation Techniques: Phishing, Employee training to recognize phishing emails, T1566, High Report Link: https://www.cshub.com/attacks/news/ddos-attack-for-hire-services-thriving-on-dark-web Mitigation Techniques: -DDOS Attack, Implementing strong network security measures, T1190, High

Figure 4: OpenAl Response

The information shown in Figure 5 is the output of the response "Using the link, list the following in the shortest way possible, in a list/brief style. Type of attack, Top 3 mitigation techniques and an associated TTID, Severity Level" given by the tool. OpenAI then gives the above response associated by the RSS Feed Report Link. The Tool takes this and adds this to the overall output.

Using a GUI based output, the question would have to be changed so that a suitable response is given back. This request tells OpenAi to respond in an RSS Feed format so that the code in the application knows what headings it needs to remove and what information it takes from the response. Both for clarity and efficiency, the best query/request was decided to be

"Using the link " + link + ", list the following in a concise RSS feed format: <Kind_of_attack>, <One_Mitigation_Technique>, <MITRE_TTID>, <Severity_Level>"

² Developer of AI technologies that use language processing and machine learning.

³ Abbreviation for Incident Monitoring Tool

Outputs

Severity Score

The Severity Score, which can be seen in Figure 5, during my development stage I had considered using a numbered system but for simplicity and formatting, I decided to use a worded approach. This is because a numbered approach can be technical with regards to opinions and the use of OpenAI, so the user may question the numbered score they get back but when it's a worded approach it's a more effective way of showing the severity of the attack.

Sub-Techniques

These offer a unique view of cybersecurity tactics, providing people with detailed insights into attack methods that are used by attackers. These Sub-Techniques give their user a fresh take and understanding on how to defend against these kinds of attack by using TTID's to easily identify them. The IMT uses these TTID's to give its user something to research further and a legitimate source that they can reference in their research if they need to.

Challenges

This semester was the starting – early development stage for creating the tool. During this time I started researching and identifying ways that I could create the tool. The following are the challenges that I faced during this time.

Structure:

What does the user need?

One of the major points I had to consider while in the early development stage is, What does the user need? Most applications & websites have the user's needed information but it's full of useless, loose-ended information that the user may find confusing and misleading. What the user needs is a straightforward information and mitigations.

What information needs to be shown?

As mentioned above, the user needs to see straightforward information. This information needs to be related to the user and the attack that's being reported, information including,

- Date of the reported Attack
- Kind of Attack
- Description of the Attack
- Recommended Mitigations
- The level of risk the attack has on the user.

Back-End

How can the code be structured?

In the event that the application needs to be updated or modified, having the code's structure in a readable and organised manner is the best approach to handle any changes to it. During the early development stage, I had to structure the code in a way that makes it functional and understandable.

How can the code connect to sources? During the development stage

Customisation

What can the user change?

The IMT is a user driven application that allows them to customise the information, as mentioned in '**What information needs to be shown**?' the user sees a variety of information,

What customisation options can be given?

The user can change the layout of the table so they can view it in a different order than, date, title

Security

How can the information be verified as legitimate?

During the research phase, each source was verified for legitimacy, the selected sources of information are well known, updated and informative. This is what the tool needs to provide the best information possible for the user.

Database

Due to an unknown fault in my devices xampp, there were many errors involving the user-based system and its database meaning the tool now only does a standard approach rather than a user specific/based approach. However, attempts were made, and examples are below of how it can be done.

private JTextField nameField; private JTextField usernameField; private JPasswordField apiKeyField; private JPasswordField passwordField; private JButton signupButton; private JButton loginButton;

Figure 5



Figure 6

Figures 5 & 6 show what the gui would ask the user to input, given the user-based experience, they would input their OpenAI key and the code would use that from now on rather than just the same for every user.



Figure 7

The code in Figure 7 shows how the code would hash the users' passwords when signing up, when they log in the password would then be hashed and if both the stored password and inputted one match, then the system will allow them access

Table 🔺	Action						Ro	
archived_reports	*	Browse	M Structure	Rearch	📑 Insert	🚍 Empty	Drop	
table_layout	*	Browse	K Structure	Rearch	📑 Insert	层 Empty	Drop	
users	*	Browse	M Structure	Rearch	📑 Insert	层 Empty	Drop	
3 tables	Sum							
			Figure 8					

Figure 8 shows the database and the tables it holds which go from users (storing all the users, passwords & OpenAI Key), Table Layout (Storing the saved table layout set by the user) and archived reports (storing any reports the user would like archived for either future research or because they no longer need the report).

Similarities

Although some other applications and websites provide similar information, the IMT has more functionality than just a blog for cyber threats and attacks, below are some examples.

Kaspersky's Cyber Map

Uses a live interactive map providing users with a list of live attacks and their location along with their detected origin. This is a good function to incorporate into the IMT, but it requires a lot of testing and better equipment to handle the live requests, constant updates and effects for the GUI.

CrowdStrike

Unlike Kaspersky's Cyber Map, CrowdStrike provides its user with a less interactive approach in showing reported attacks and more of a blog/article-based approach which the user may find less appealing to Kaspersky.

Security Implications

Tactics & Techniques & Mitigations

The TTID's used are outputted from OpenAI but are linked to MITRE that provide effective mitigations, each one has their own ID which OpenAI retrieves and is corresponded with the given report(s). Each Mitigation that's outputted is the best approach to responding to the reported attack and an effective way of defending against such.

RSS Feeds

RSS Feeds give a brief explanation regarding a reported incident such as its date, the title, and the link for the full report. This information doesn't risk any security to the publisher or the user, however it does advertise/show a reported user's vulnerabilities within the report based on the information given by the organisation.

Legitimacy

As mentioned before, The IMT is an informative, sensitive, protective, but most importantly, it's a legitimate tool. So, in order to uphold these traits, the tool uses verified sources of information to gather information both from a reported attack perspective and a MITRE perspective. This allows the tool to up hole its legitimacy.

Conclusion

Overall, as a whole the Incident Monitoring Tool offers a streamline and effective approach to showing its user an effective way of mitigating against threats, this information is pulled from various legitimate sources of information and through the use of OpenAI, they receive up-todate and accurate information both in a user friendly and real-time approach. This application is the beginning of teaching users how evolving the cyber industry is and how secure we have to be in order to protect our information.

References

Harris, M., & Villaneuva, R. (2022). Cost of Cybercrime. Grant Thornton, Dublin. Available online: https://www.grantthornton.ie/globalassets/1.-memberfirms/ireland/insights/publications/grantthornton---cost-of-cybercrime-2022.pdf (last accessed April 19, 2024).

Ilyin, Y. (2014). Cyberthreats Map: watch global threats in real time. Kaspersky, Moscow. Available online: https://www.kaspersky.com/blog/cyberthreats-map-watch-global-threats-inrealtime/14939/ (last accessed April 19, 2024).

CISA. (2021). Best Practices for MITRE ATT&CK® Mapping. Available online: https://www.cisa.gov/sites/default/files/publications/Best%20Practices%20for%20MITRE%20A TTCK%20Mapping.pdf (last accessed April 19, 2024).

Robertson, A. L. (2023). ATT&CK V14. Available online: https://medium.com/mitreattack/attackv14-fa473603f86b or https://mitre-attack.github.io/attack-navigator/ (last accessed April 19, 2024).

Crowdstrike. (2023). Crowdstrike Blog. Available online: https://www.crowdstrike.com/blog (last accessed April 19, 2024).